A MOBILE CLASSROOM EXPERIENCE

Safety Quest

Fundación **MAPFRE**





Did you know that most injuries are preventable?

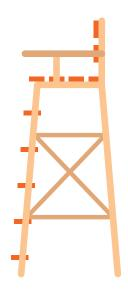
Join the Safety Squad by completing this activity book and learning how to keep yourself and those around you safe from injuries.

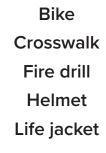
Circle the words you find below.












Pedestrian
Safety
Seatbelt
Prevent
Lifequard

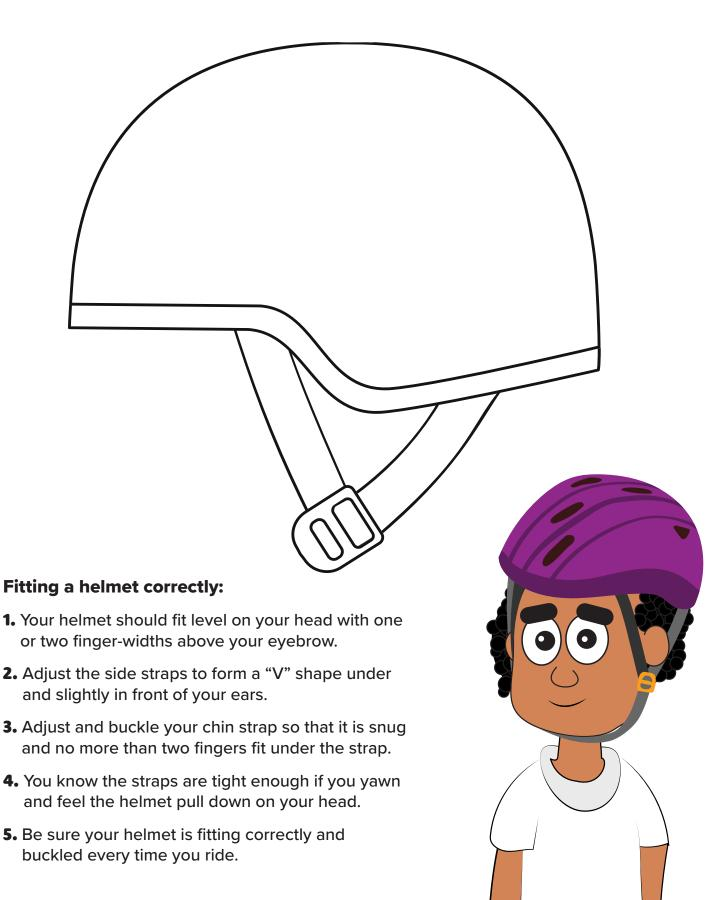






Helmet Safety

Design your own helmet below and review how to fit your helmet correctly.



Fire Safety: Escape Plan


Preventing fires is the number 1 way to stay safe, but if there were ever a fire in your home, be prepared with an escape plan!

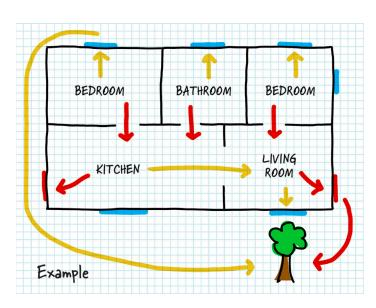
Create your home escape plan on the next page.

As best you can, draw the layout of your home and include the following:

- Label each room
- Highlight the windows in BLUE
- Use a RED arrow to show your primary escape for each room
- Use a YELLOW arrow to show your secondary escape for each room
- Write **EXIT** on each way out of the home
- Draw **RED** and **YELLOW** arrows that lead to a safe meeting place outdoors









Water Safety

Did you know water covers 80% of the Earth?

Water can be so much fun, but it can also be dangerous.

Add the following to make this a safe swimming scene:

- Lifeguard on duty
- Water to drink and snacks to eat (staying hydrated and nourished is important when doing any physical activity like swimming)
- Yourself and a swim buddy
- A sign that says "No Diving"







Safaty Checklist

Entryway and Windows	General
Doors and windows are locked	Large furniture and TVs are secured so
Good lighting at all entrances	they cannot tip over
Use a peephole or window to identify visitors	Keep small items out of reach of children so they do not choke
Install window guards and stops to maintain small openings of 4 inches	 Keep batteries, especially button batteries out of reach of children
or less	 Secure any weapons in the home: locked and unloaded
Stairwells	Emergency numbers are posted
Handrails are sturdy and secure	Outlet covers are on all electrical plugs
Stairs are kept clear of all items including toys	Fire Safety
Rugs are secure	\square There is a fire extinguisher in all areas with
Adequate lighting for stairwells	open flames
Safety gates to prevent toddler falls	Smoke detectors and carbon monoxide detectors are installed and the batteries are checked 2 times each year
Bathroom	Matches and lighters are stored out of
Hot water heater temperature is set to 120 degrees or less (check with your	reach of small children
management office or landlord if you don't have control)	 Develop a fire exit plan for your family and practice it
Always supervise children in or near a bathtub	
Avoid electrocution risks by keeping electronics away from the sink tub and toilet	
Use non-slip mats and clean up spills immediately	
Kitchen	
Childproof latches	
☐ Turn handles and cookware inwards	
Keep poisonous materials labeled, secured, and out of reach of children	

